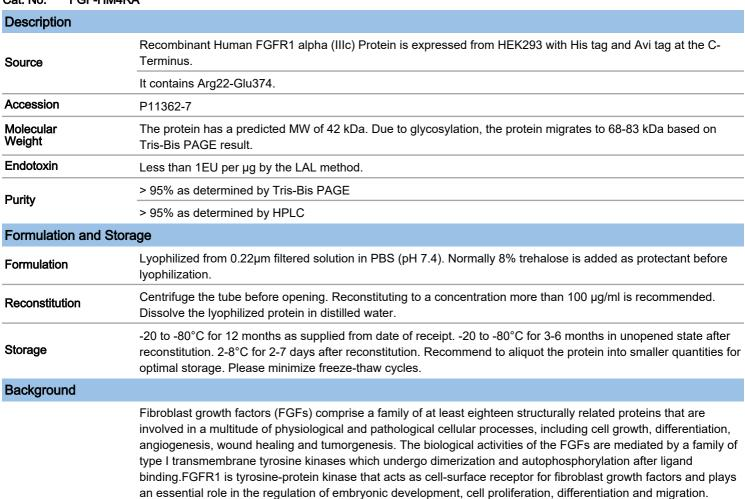
Human FGFR1 alpha (IIIc) Protein


Cat. No. FGF-HM4RA



Required for normal mesoderm patterning and correct axial organization during embryonic development, normal skeletogenesis and normal development of the gonadotropin-releasing hormone (GnRH) neuronal system.

Assay Data

Tris-Bis PAGE



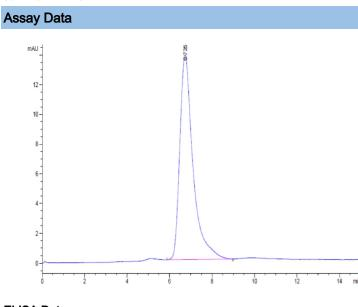
Human FGFR1 alpha (IIIc) on Tris-Bis PAGE under reduced conditions. The purity is greater than 95%.

ĸĸaus

SEC-HPLC

Human FGFR1 alpha (IIIc) Protein

Cat. No. FGF-HM4RA



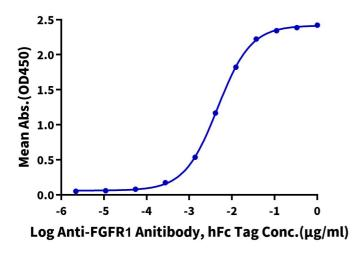
The purity of Human FGFR1 alpha (IIIc) is greater than 95% as determined by SEC-HPLC.

KVCJUS



Human FGFR1 alpha (IIIc), His Tag ELISA

0.05µg Human FGFR1 alpha (IIIc), His Tag Per Well



Immobilized Human FGFR1 alpha (IIIc) at 0.5µg/ml (100µl/Well) on the plate. Dose response curve for Anti-FGFR1 Antibody, hFc Tag with the EC50 of 4.6ng/ml determined by ELISA.